

COVID 19 IMPACT ON EUROPEAN

EUROCONTROL
Comprehensive Assessment







Headines

- 10,562 flights (37% of 2019 levels) on Wednesday 24 March 2021.
- March traffic increasing within Network over 2 weeks (+7%, +706 flights).
- Acceleration of the increase over the last week.
- High increase over 2 weeks for Bristow Norway (+135%), easyJet (+41%), Wizz Air (+33%), Eurowings (+29%) and Lufthansa (+13%). Decrease for Ryanair (-27%).
- All cargo (+9% vs 2019). 4 freight carriers in the top 30. DHL Express is 4th.
- Domestic traffic vs 2019: Europe (-65%), US (-33%), China (+10%), Middle East (-45%).

Top 10 Aircraft Operators

on Wed 24 March 2021 (daily flights)



Operated 357 flights

469%
of same day in 2019

11% over 2 weeks



Operated 182 flights

124%
of same day in 2019
13% over 2 weeks



Operated 303 flights

17%
of same day in 2019
4% over 2 weeks



↓66% of same day in 2019 ↓2% over 2 weeks

Operated 229 flights



7. Luft hansa

10.

Operated 135 flights

\$\int 62\%
of same day in 2019
\$\int 15\% over 2 weeks

of same davin 2019

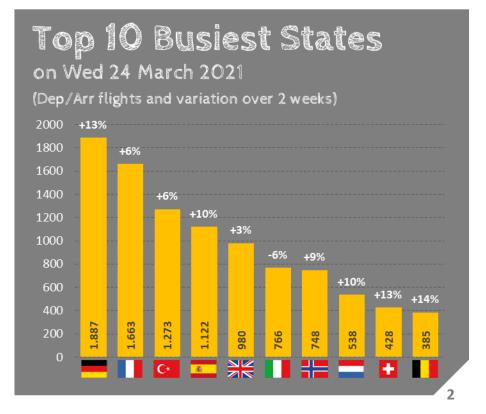
↑ 13% over 2 weeks

Operated 664 flights

Traffic Situation
Daily flights (including overflights)

Traffic over the last 7 days is

Compared to equivalent days in 2019



Top 10 Busiest Airports

7-day average Dep/Arr flights on 18-24 March, compared to 2019

| Top 10 Airports | Average flights per day (week 18-24/3) | Average flights per day (week 18-24/3) vs 2019 |
|-------------------------|--|--|
| IGA Istanbul Airport | 568 | Not yet in operation in early 2019 |
| Paris/Charles-De-Gaulle | 456 | -65% |
| Frankfurt | 440 | -67% |
| Amsterdam | 411 | -69% |
| Istanbul/Sabiha Gokcen | 384 | -35% |
| Madrid/Barajas | 370 | -67% |
| London/Heathrow | 319 | -75% |
| Oslo/Gardermoen | 198 | -71% |
| Leipzig/Halle | 194 | -11% |
| Athens | 192 | -58% |

Traffic Flow

On 24 March, the intra-European traffic flow was

compared to 2019

Market Segments

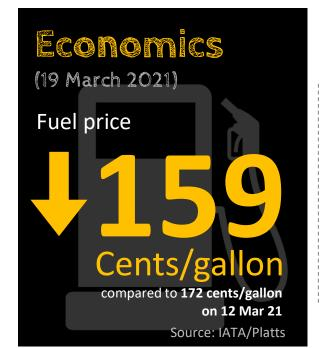
On 24 Mar, compared to 2019











Passengers

(11 March 2021)

0.92 million pax

-4.8 million Vs. 2019

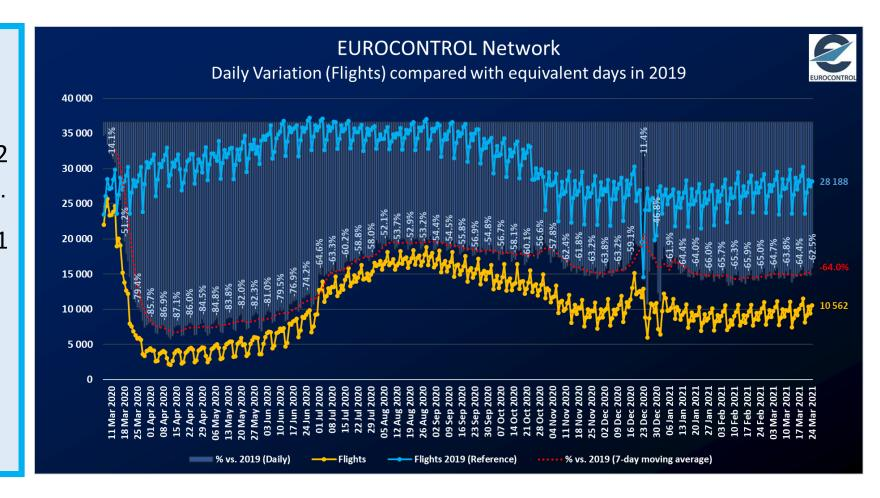
Source: ACI

Overall traffic situation at network level





- **★ 10,562 flights** on Wednesday 24 March .
- **★ +7%** with **+706** flights over 2 weeks (Wednesday 10 March).
- **★ +5%** with **+513 flights** over 1 week (Wednesday 17 March).
- **₹ 36%** of 2019 traffic levels.



Current situation and scenarios

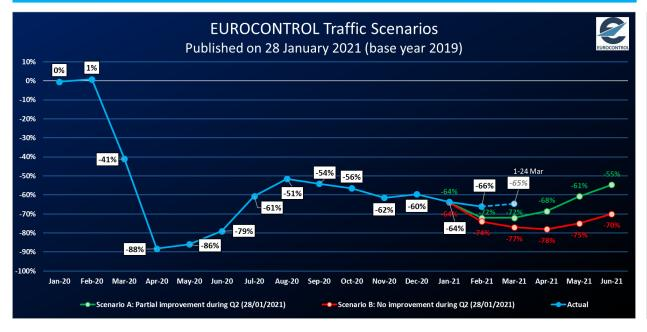




- ★ Traffic at -65% on the first 17 days of March, above the latest EUROCONTROL traffic scenarios published on 28 January 2021 mainly due to:
 - Very active cargo traffic.
 - Higher number of operations for top airlines than anticipated.

Note that a significant proportion of flight operations for some of the largest airlines are actually non-commercial, i.e. training flights and circular flights to maintain pilot ratings.

★ After having reached a minimum at network level in the 2nd week of February, the traffic has shown a positive steady trend since mid February which has accelerated over the last week.





Aircraft operators (Daily flights)

EUROCONTROL

Top 10

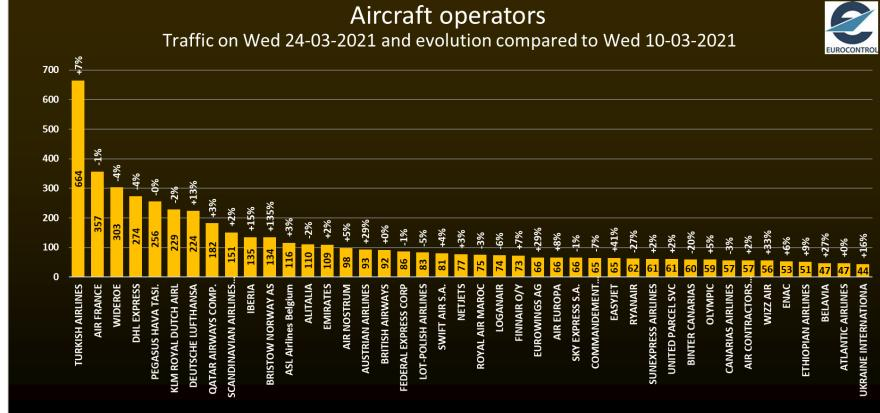
| Rank evolution | Top 10 Aircraft Operators on Wed 24-03-2021 | | | | | | | |
|-----------------|---|---------|--|----------|----------------|-------------------|-----------|--------|
| over 2 weeks | Aircraft Operator | Flights | | | over 2 eeks | % over 2 weeks | % v | s 2019 |
| → | TURKISH AIRLINES | 664 | | 71 | +41 | +7% | 31 | -47% |
| → | AIR FRANCE | 357 | | 3 | -5 | -1% | 3 | -69% |
| → | WIDEROE | 303 | | 2 | -11 | -4% | 3 | -17% |
| → | DHL EXPRESS | 274 | | 2 | -12 | -4% | 71 | +10% |
| → | PEGASUS HAVA TASI. | 256 | | → | -1 | -0% | 2 | -39% |
| → | KLM ROYAL DUTCH AIRL | 229 | | 2 | -4 | -2% | 2 | -66% |
| → | DEUTSCHE LUFTHANSA | 224 | | 71 | +26 | +13% | 2 | -85% |
| → | QATAR AIRWAYS COMP. | 182 | | 71 | +5 | +3% | 2 | -24% |
| → | SCANDINAVIAN AIRLINES SYSTEM | 151 | | 71 | +3 | +2% | 2 | -85% |
| → | IBERIA | 135 | | 71 | +18 | +15% | 2 | -62% |

- **✗** Stability of the ranking.
- ✗ High increase for Turkish Airlines over 2 weeks (+7%) mainly driven by domestic traffic.
- ★ High increase for Lufthansa (+13%) mainly driven by many flows in Europe.
- ★ High increase for Iberia (+15%) mainly driven by domestic flows, notably between Madrid and Tenerife and Las Palmas.

Aircraft operators (Daily flights)

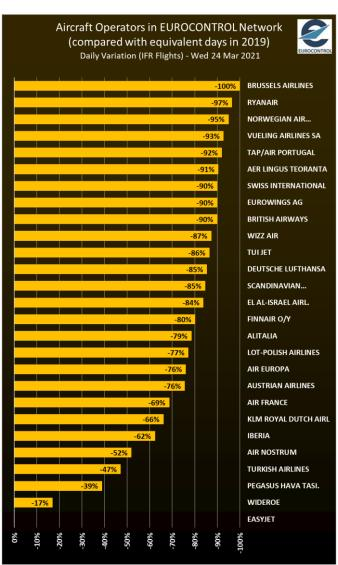
Top 40 - Latest operations





- **₹**4 freight carriers within the top 30. DHL Express 4th.
- ★ High increase for Bristow Norway (+135%), easyJet (+41%), Wizz Air (+33%), Eurowings (+29%) and Lufthansa (+13%). High decrease for Ryanair (-27%).
- 🋪 British Airways 17th, easyJet 29th, Ryanair 30th and Wizz Air 37th.





Aircraft operators

EUROCONTROL

Latest news

European airlines

- **★ Austrian Airlines** resumes services to London following the expiry of the Austrian government ban on passenger flights from the UK.
- **★ Eurowings** planning to hire around 130 cabin crew to meet summer demand, the positions mostly to be filled from other Lufthansa Group carriers.
- **★ Finnair** agrees a hybrid load of up to €400 million from the Finnish government.
- *** IAG** issues €1.2 billion in senior unsecured bonds at coupons of 2.75% and 3.75% and signs a revolving credit facility for \$1.75 billion.
- **★ Lufthansa** to resume Cape Town service and increase Johannesburg frequency.
- **Norwegian restructuring plan reportedly approved by shareholders.
- **✗ SWISS** plans to add more flights to Spain over Easter.

※ Ryanair to base ten aircraft at Bologna Airport to serve a network of 64 destinations and up to 270 weekly frequencies.

Worldwide airlines

- *Aeroflot Group February passenger numbers down 41.8% (domestic -9.6%, international -84.0%).
- **★ Air China** to purchase 5 A320-200neos and 13 A321-200LRs.
- *American Airlines increasing transatlantic schedule from late March.
- **★ ANA** plans to operate six A380 sightseeing flights from Tokyo Narita in April/May.
- **¥ Japan Airlines Group** plans to operate 66% of planned schedules in April and 73% in May.
- **★ South African Airways** business rescue practitioners aim to return control to management by the end of March; resumption of regular air services being planned.

States (Daily Departure/Arrival flights)

EUROCONTROL

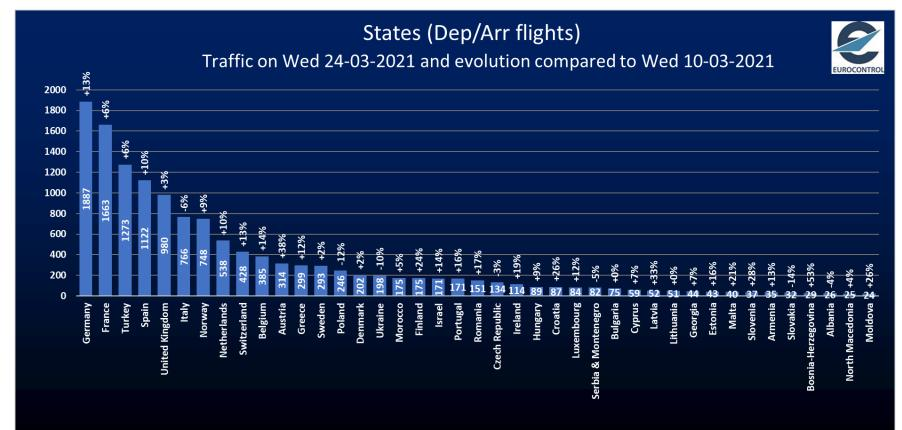
Top 10

| Rank evolution | Top 10 States on Wed 24-03-2021 | | | | | | |
|-------------------|---------------------------------|-------------------|-------------------|-------------------|-----------|--|--|
| over 2 weeks | State | Flights (Dep/Arr) | ∆ over 2 weeks | % over 2 weeks | % vs 2019 | | |
| → | Germany | 1887 | 7 +223 | +13% | -66% | | |
| → | France | 1663 | 7 +88 | +6% | -59% | | |
| → | Turkey | 1273 | 7 +68 | +6% | -44% | | |
| → | Spain | 1122 | 7 +98 | +10% | -69% | | |
| → | United Kingdom | 980 | ₹ +27 | +3% | -81% | | |
| → | Italy | 766 | -48 | -6% | -74% | | |
| → | Norway | 748 | 7 +60 | +9% | -51% | | |
| → | Netherlands | 538 | 7 +49 | +10% | -67% | | |
| → | Switzerland | 428 | ₹ +48 | +13% | -67% | | |
| → | Belgium | 385 | ₹ +46 | +14% | <u> </u> | | |

- **★**Stability of the ranking over 2 weeks.
- ★ Highest increase for Germany (+13%) mainly driven by domestic flows, in particular small aircraft.
- ★ High increase for Spain (+10%), France (+6%), Turkey (+6%) and Norway (+9%).
- **★**Slight decrease for Italy (-6%) mainly driven by domestic flows and small aircraft.

States (Daily Departure/Arrival flights)

Latest traffic situation



- **★**Strong increase for Austria (+38% over 2 weeks), half of it due to domestic traffic.
- ★On 24 March 2021, traffic levels per States record declines ranging from -83% (Ireland) to -31% (Armenia), compared to same day in 2019.





Industry, Associations and Institutions





Latest news

- **★ Airbus** and **Rolls-Royce** partner with **DLR** and **Neste** on the use of 100% SAF in an A350.
- **★Airbus** flies its final production A380 to Hamburg for the application of its Emirates livery.
- **★ Embraer** made a net loss of \$464 million in 2020 (2019: loss of \$218 million); it delivered 44 commercial jets and 86 executive jets.
- ***IATA** DG Alexandre de Juniac comments that the state aid for the airlines sector will prevent consolidation in the coming three to five years.
- **X European Commission** seeking to work with the US to take into account non-CO2 environmental impacts from aviation when setting climate policy and standards.
- **★EU Digital Green Certificate** is welcomed by a number of organisations including ACI Europe, Austrian Airlines, A4E, ASD, CANSO, ERA, EUROCONTROL, IATA, ITAA (Irish Travel Agents Association), CityJet, WTTC (World Travel & Tourism Council).

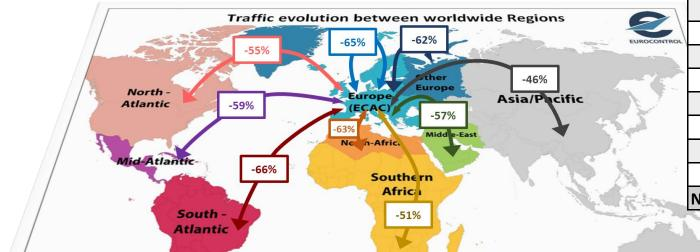
Traffic flows (Daily Departure/Arrival flights)





- ★The main traffic flow is the intra-Europe flow with 7,760 flights on Wednesday 24 March, which is increasing (+8%) over 2 weeks.
- ★Intra-Europe flights are at -65% compared to 2019 while intercontinental flows are at -57%.

ECAC = 44 European States



24-03-2021 vs. 27-03-2019

| REGION | 10-03-2021 | 24-03-2021 | % | vs. 2019 |
|--------------------------|------------|------------|------|----------|
| Intra-Europe | 7 192 | 7 760 | +8% | -65% |
| Europe<->Asia/Pacific | 408 | 413 | +1% | -46% |
| Europe<->Mid-Atlantic | 69 | 67 | -3% | -59% |
| Europe<->Middle-East | 555 | 584 | +5% | -57% |
| Europe<->North Atlantic | 403 | 427 | +6% | -55% |
| Europe<->North-Africa | 272 | 306 | +13% | -63% |
| Europe<->Other Europe | 283 | 302 | +7% | -62% |
| Europe<->South-Atlantic | 55 | 58 | +5% | -66% |
| Europe<->Southern Africa | 153 | 159 | +4% | -51% |
| Non Intra-Europe | 2 198 | 2 316 | +5% | -57% |

Country pairs (Daily Departure/Arrival flights)







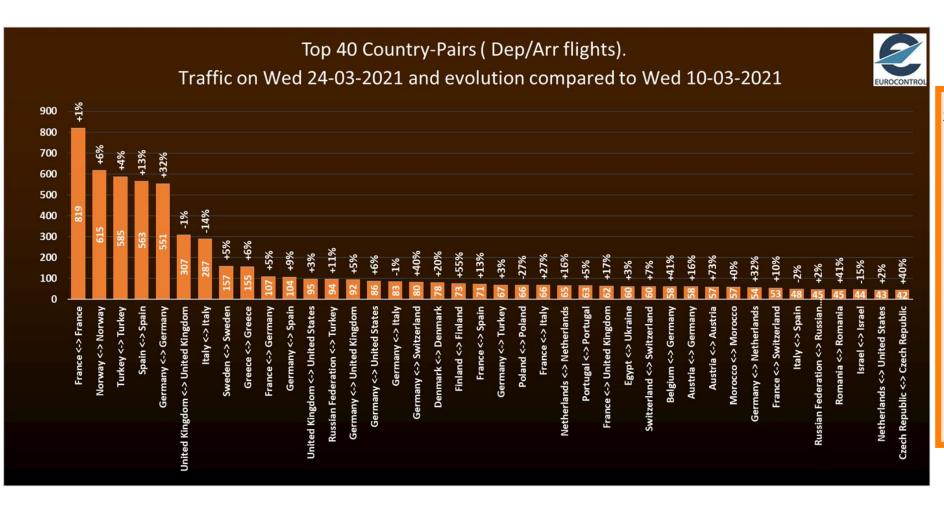
| Rank evolution | Top 10 Country-Pair on Wed 24-03-2021 | | | | | | EUROCONTROL | | |
|-------------------|---------------------------------------|-----------------|----|-------------------------------|------|----------|-------------------------|--|------|
| over 2 weeks | Country-Pair | Dep/Arr Flights | | Dep/Arr Flights Δ over 2 week | | | % over 2 week % vs 2 | | 2019 |
| → | France <-> France | 819 | 71 | +12 | +1% | 2 | -40% | | |
| → | Norway <-> Norway | 615 | 71 | +37 | +6% | 2 | -34% | | |
| → | Turkey <-> Turkey | 585 | 71 | +22 | +4% | 2 | -38% | | |
| → | Spain <-> Spain | 563 | 71 | +64 | +13% | 2 | -51% | | |
| → | Germany <-> Germany | 551 | 71 | +134 | +32% | 21 | -51% | | |
| 71 | United Kingdom <-> United Kingdo | 307 | 2 | -3 | -1% | <u> </u> | -72% | | |
| <u>></u> | Italy <-> Italy | 287 | 2 | -48 | -14% | 2 | -63% | | |
| → | Sweden <-> Sweden | 157 | 71 | +7 | +5% | 2 | -70% | | |
| → | Greece <-> Greece | 155 | 71 | +9 | +6% | 3 | -33% | | |
| → | France <-> Germany | 107 | 71 | +5 | +5% | 2 | -72% | | |

- ★ 9 of the top 10 flows are domestic.
- ★ Highest increase for the flows within Germany (+32%) mainly due to small aircraft.
- ★ Increase for the flows within Spain (+13%) mainly due to Canary Fly, small aircraft and Iberia Express.
- ★ Increase of the flow within Norway (+6%) mainly due to Bristow Norway.
- ★ Decrease for the flows within Italy (-14%) mainly due to small aircraft.

Country pairs (Daily Departure/Arrival flights)

EUROCO

Latest traffic situation



- ★ The busiest non-domestic flows were:
 - France-Germany (107 flights, +5% over 2 weeks).
 - **Germany-Spain** (104, +9%).
 - UK-US (95, +3%).
 - Russia-Turkey (94, +11%).
 - **Germany-UK** (92, +5%).
 - **Germany-US** (86, +6%).

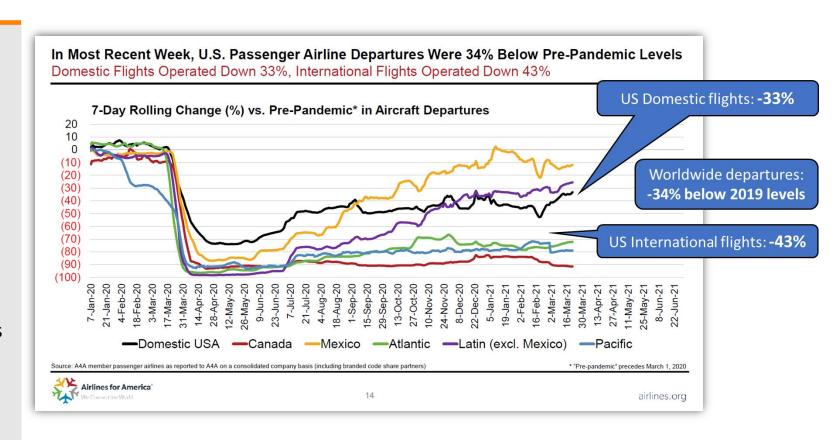
Outside Europe





USA

- ★ Peak in COVID-19 cases was reached early January in the US but declined steadily since. Number of new cases in Brazil is exceeding the USA values.
- ★ US domestic recorded a decline of 33% (vs 2019) and international traffic recorded a decline of 43% (vs 2019) on 23 March. Bookings are gradually improving on rising vaccination rates and easing travel restrictions.
- ★ On 23 March, US airline passenger volumes were 46% below 2019 levels with domestic down 44% and international down 63%.
- ★ The domestic US load factor has improved recently, averaging at 71% on 23 March vs 88% a year earlier. It was 64.5% a week ago.



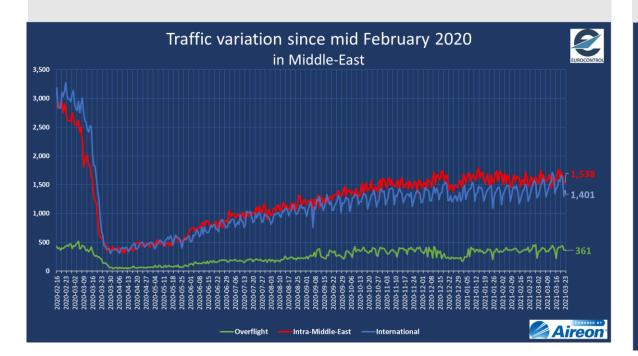
Outside Europe





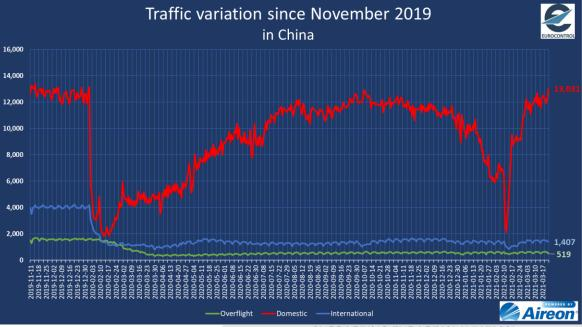
Middle East

- ★ Intra-Middle-East traffic recorded around 1,538 daily flights on 23 March (-45% compared to Feb 2020).
- ★ On 23 March, international traffic from and to Middle-East recorded 1,401 flights (-54% compared to Feb 2020).
- **★** Overflights are stable around 361 flights (-15% compared to Feb 2019).



China

- ★ After the huge drop on Chinese New Year (12 Feb), there are now clear signs of strong domestic traffic growth and the number of Chinese domestic flights has now resumed to "pre-COVID" levels. On 22 March, domestic traffic recorded just above 13,000 flights (+10% compared to January 2020 levels).
- ★ International flights and overflights are still suppressed, they were stable on previous weeks with 1,407 and 519 flights respectively (-65% and -67% vs 1 Jan 2020).



Airports (Daily Departure/Arrival flights)

EUROCONTROL

Top 10 and latest news

| Rank evolution | Top 10 Airports on Wed 24-03-2021 | | | | | | |
|-----------------|-----------------------------------|-----------------|-------------------|-------------------|-----------|--|--|
| over 2 weeks | Airport | Dep/Arr Flights | Δ over 2 weeks | % over 2 weeks | % vs 2019 | | |
| → | IGA Istanbul Airport | 566 | 7 +33 | +6% | Not appl | | |
| → | Paris/Charles-De-Gaulle | 462 | 7 +25 | +6% | -64% | | |
| → | Frankfurt | 420 | 7 +23 | +6% | -70% | | |
| → | Amsterdam | 408 | 7 +17 | +4% | -69% | | |
| → | Madrid/Barajas | 395 | 7 +39 | +11% | -65% | | |
| → | Istanbul/Sabiha Gokcen | 364 | 7 +14 | +4% | -37% | | |
| → | London/Heathrow | 293 | → +0 | +0% | -78% | | |
| → | Leipzig/Halle | 238 | 7 +15 | +7% | -9% | | |
| → | Cologne/Bonn | 215 | ₹ 7 +7 | +3% | -47% | | |
| 71 | Athens | 214 | 7 +41 | +24% | -55% | | |

- ★ Stability of the ranking over 2 weeks with the exception of Athens taking the 10th rank.
- ★ All top 10 airports showed an increase over 2 weeks.
- ★ Highest increase for Athens (+24%) due to many flows.
- ★ High increase for Madrid (+11%) mainly due to domestic (Iberia Express in particular).
- **X** Stability for Heathrow (0%).

Airports

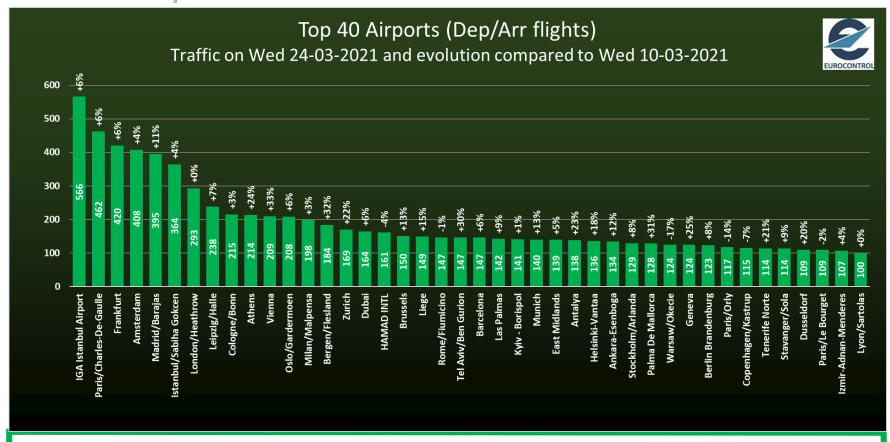
Latest news

- *Avinor partners with the Norwegian CAA, Norsk Industri and SINTEF to develop an innovation and testing centre for zero and low emission aviation initiatives.
- ****Berlin Brandenburg Airport** proposes that shareholders provide €1.9 billion of support of which €1.1 billion is intended as partial debt relief; projects that it will handle 10.7 million passengers in 2021, a decline of almost 70% on 2019.
- ***Birmingham Airport** launches free lateral flow testing service for employees.
- **★ Brussels Airport** February passenger numbers 90.5% down, cargo 20.6% up.
- **★ Heathrow Airport** February passenger numbers 91.5% down, cargo 12.8% down.
- **★ Milan Malpensa Airport** February passenger numbers 87.7% down year-on-year (domestic -74.4%, international -90.6%).
- **★ Schiphol Airport** February passenger numbers 89.3% down, cargo 7.2% up.

Airports (Daily Departure/Arrival flights)

EUROCOI

Latest operations



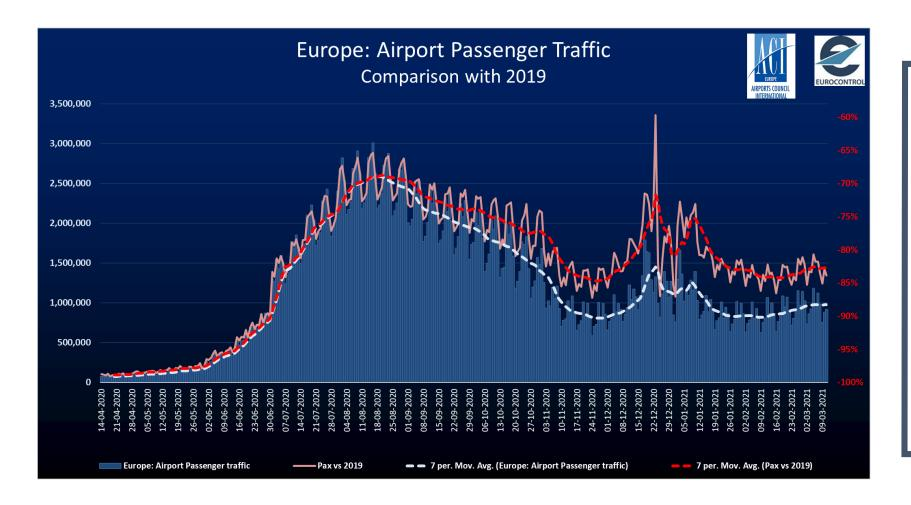
- **★ Large increase for Vienna over 2 weeks (+33%) due to many flows.**
- **X** Large increase for **Bergen** (+32%) mainly due to Bristow Norway and CHC Helikopter Service.
- **≭** Large increase for **Tel Aviv** (+30%) due to many flows.



Passengers







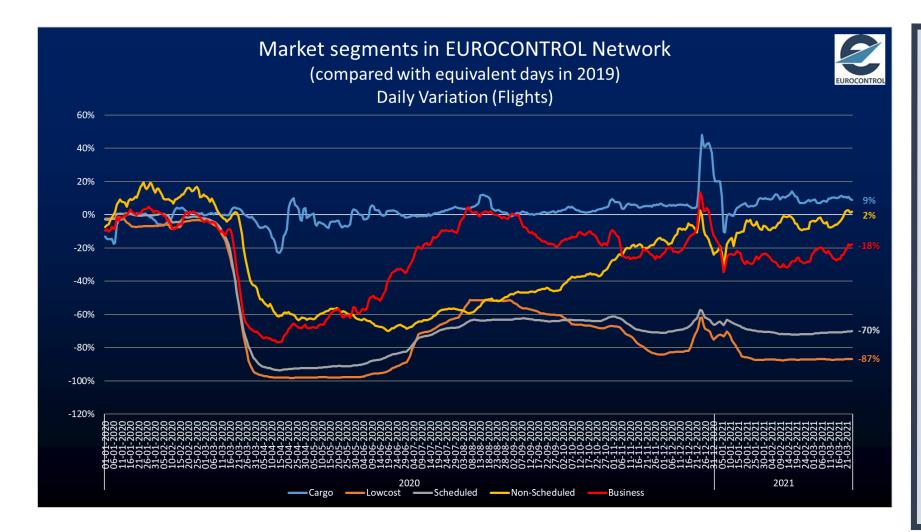
- **≭ACI** recorded just below 918,000 passengers on 11 March 2021, a loss of 4.8 million passengers compared to the equivalent day in 2019 (i.e. -84%).
- **⊀** In **2020**, **ACI** Europe reported passenger traffic fell by 70.4% while **freight** traffic **decreased** by **11.8%** at European* airports.

^{*} Russia included.

Market Segments







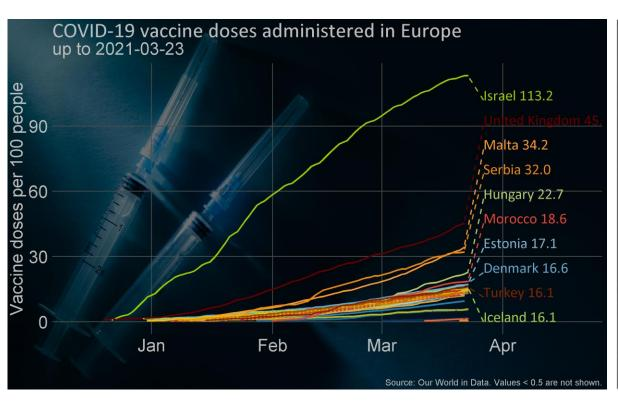
On 24 March 2021, all segments showed unchanged trends since mid-January 2021 (vs 2019):

- ★ All-cargo is the only segment consistently growing, posting a +9% increase. Charter moved into positive territory (+2%).
- **★ Business Aviation** recorded a decrease of **-18%**.
- ★ Traditional and Low-Cost, while accounting the majority of flights, recorded (stable) declines at -70% and -87% respectively.

Vaccination updates







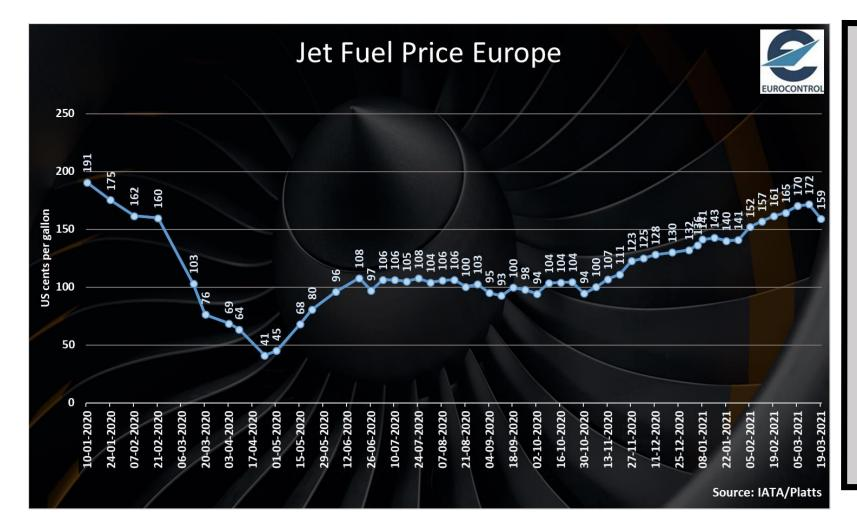


- ★Inoculations against COVID-19 have started at the end of 2020 as shown with the daily number of COVID-19 vaccination doses administered per 100 people on the left hand-side graph.
- **★**On the right hand-side one: only Israel, Monaco, UK, Malta and Serbia have reported that more than 25 doses per hundred people had been administered by 23 March 2021.

Economics







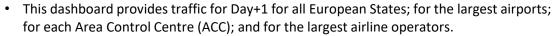
- ★Jet fuel prices have started to rise since last Autumn, from around 100 cts/gal in October 2021 to 170 cts/gal early March. They decreased down to 159 cts/gal on 19 March 2021.
- ★Underlying reason for the rise in oil prices rise which is explained by constraints in supply (OPEC+ extended the existing oil production cuts through April 2021), combined with supply disruptions in the United States, and an attack of an oil terminal in Saudi Arabia.



To further assist you in your analysis, EUROCONTROL provides the following additional information on a daily basis (daily updates at approximately 7:00 CET for the first item and 12:00 CET for the second) and every Friday for the last item:

1. EUROCONTROL Daily Traffic Variation dashboard:

<u>www.eurocontrol.int/Economics/DailyTrafficVariation</u> (or via the COVID-19 button on the top of our homepage <u>www.eurocontrol.int</u>)





2. COVID Related-NOTAMS with Network Impact (i.e. summary of airspace restrictions): https://www.public.nm.eurocontrol.int/PUBPORTAL/gateway/spec/index.html

• The Network Operations Portal (NOP) under "Latest News" is updated daily with a summary table of the most significant COVID-19 NOTAMs applicable at 12.00 UTC.



3. NOP Recovery Plan.

https://www.public.nm.eurocontrol.int/PUBPORTAL/gateway/spec/index.html

• This report, updated every Friday, is a special version of the Network operation Plan supporting aviation response to the COVID-19 Crisis. It is developed in cooperation with the operational stakeholders ensuring a rolling outlook.



For more information please contact aviation.intelligence@eurocontrol.int



© EUROCONTROL - March 2021

This document is published by EUROCONTROL for information purposes. It may be copied in whole or in part, provided that EUROCONTROL is mentioned as the source and it is not used for commercial purposes (i.e. for financial gain). The information in this document may not be modified without prior written permission from EUROCONTROL.

www.eurocontrol.int